

LAS VEGAS CONVENTION CENTER





We are grateful to our customers who continue to choose Las Vegas. We are committed to providing an extraordinary experience, in a world-class facility, in a destination like no other."



IN THIS AGE OF INNOVATION,

Las Vegas allows visionaries to come together to share ideas and push their industries even further by providing the world's premier destination for conventions and trade shows.

Guests and attendees are met with an unrivaled experience from the moment they arrive. The destination can accommodate convention and trade shows of any size, with 14 million square feet of indoor and outdoor exhibit and meeting space as well as professionals trained to handle your needs.

Just beyond the walls of the trade show and convention venues exists unparalleled entertainment opportunities, from award-winning shows to professional sports. Las Vegas is home to world-class cuisine, one-of-a-kind attractions, excellent shopping and a variety of outdoor activities.

With the space, technology, accessibility and commitment to excellence, there is no question that Las Vegas is the quintessential convention and trade show locale.

Table of GONTENTS

| CONVENTION CENTER OVERVIEW | 04 |
|--|----|
| CAMPUS MAP | 06 |
| MEETING ROOMS & EXHIBIT HALLS | 09 |
| EXHIBIT HALLS | 11 |
| MEETING ROOMS C102, C201-C206, N101-120, N201-N212 | 15 |
| MEETING ROOMS N213-N251 | 17 |
| MEETING ROOMS N252-N264, DIAMOND 1-4, S101-S118 | 19 |
| MEETING ROOMS S201-S233 | 21 |
| MEETING ROOMS W101-W110, W201-W218 | 23 |
| MEETING ROOMS W219-W243 | 25 |
| MEETING ROOMS W301-W327, TERRACE | 27 |
| FREIGHT AND ROLL-UP DOOR MAPS | 28 |
| TRANSPORTATION | 30 |
| PARKING LOTS | 32 |
| BUILDING PARTNERS & SERVICES | 34 |
| | |



AN UNFORGETTABLE MEETING EXPERIENCE.

The Las Vegas Convention Center (LVCC) is one of the busiest facilities in the world - a 4.6 million-square-foot facility located within a short distance of over 150,000 guest rooms.

Operated by the Las Vegas Convention and Visitors Authority (LVCVA), the convention center is well known among industry professionals for its versatility.



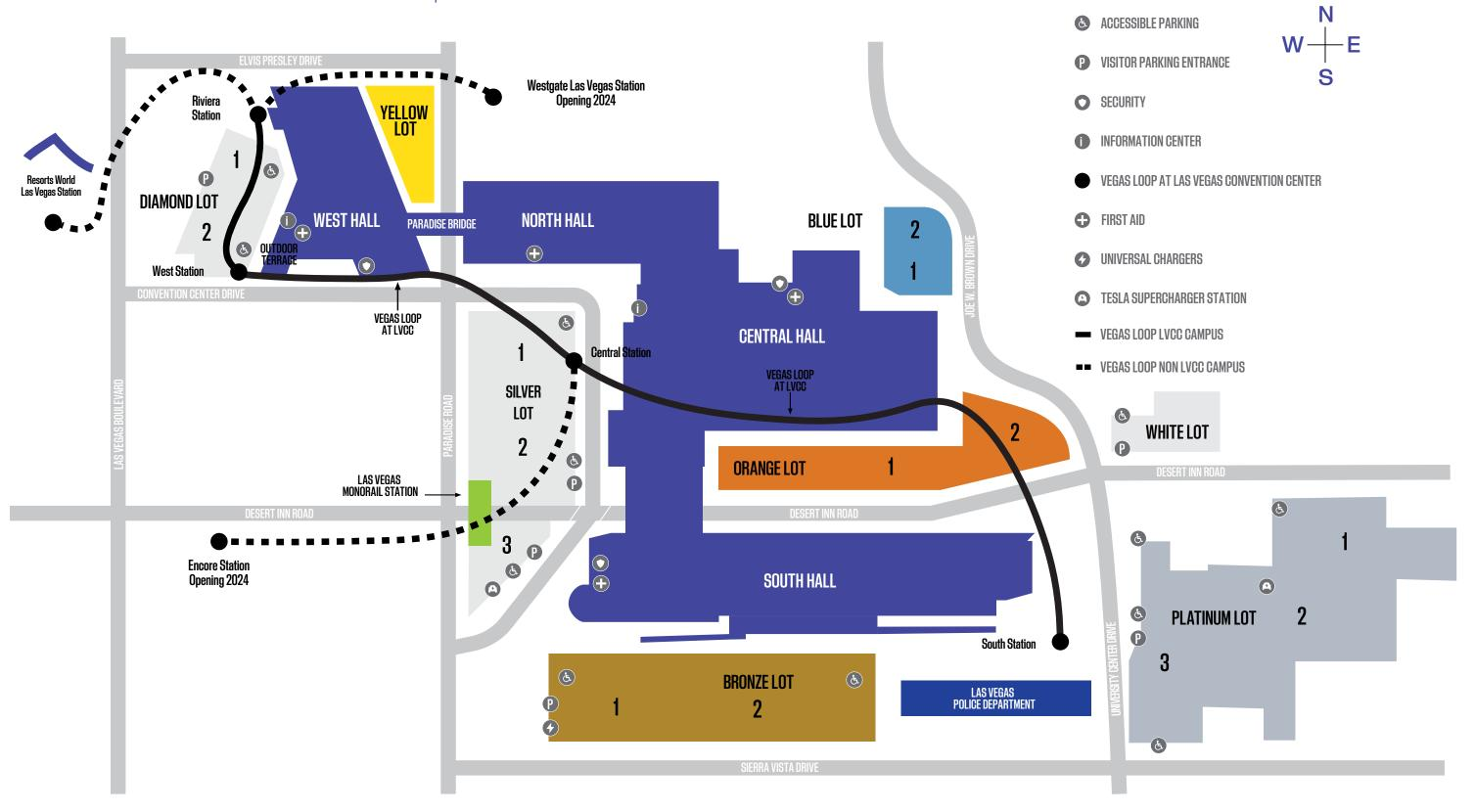
Big thanks to the LVCC for partnering with us on our internal sustainability goals. They helped WasteExpo walk the walk when it came to delivering a sustainable event. No idea was too ambitious, and their openness allowed us to achieve these goals while delighting our attendees and exhibitors. We know it isn't easy doing this within an industry that lives and breathes sustainability daily – and the LVCC happily and enthusiastically delivered!"

WASTEEXPO

OUTSTANDING FACILITIES AND MEETING ROOMS


- Over 2.5 million square feet of exhibit space including 328,000 square feet of column-free space at the West Hall
- Nearly 400,000 square feet of meeting room space
- 225 meeting rooms
- 225,000-square-foot lobby/registration space
- Three 15,000-square-foot dining areas
- Parking for more than 5,000 vehicles
- The 15 exhibit halls on ground level in the North, Central, South and West halls have a floor-load of 450 lbs. per square foot and the two halls on the second floor in the South halls have 300 lbs. per square foot load capacity
- The Las Vegas Monorail and Vegas Loop provide quick and convenient transportation options to move attendees across campus and throughout Las Vegas
- 14,000-square-foot outdoor terrace with sweeping views of the Strip
- The West Hall atrium features a 10,000-square-foot digital screen developed by Samsung, the largest digital experience in a convention center in the U.S.

LAS VEGAS CONVENTION CENTER | CAMPUS



Specifications for MEETING ROOMS REXHIBIT LINE

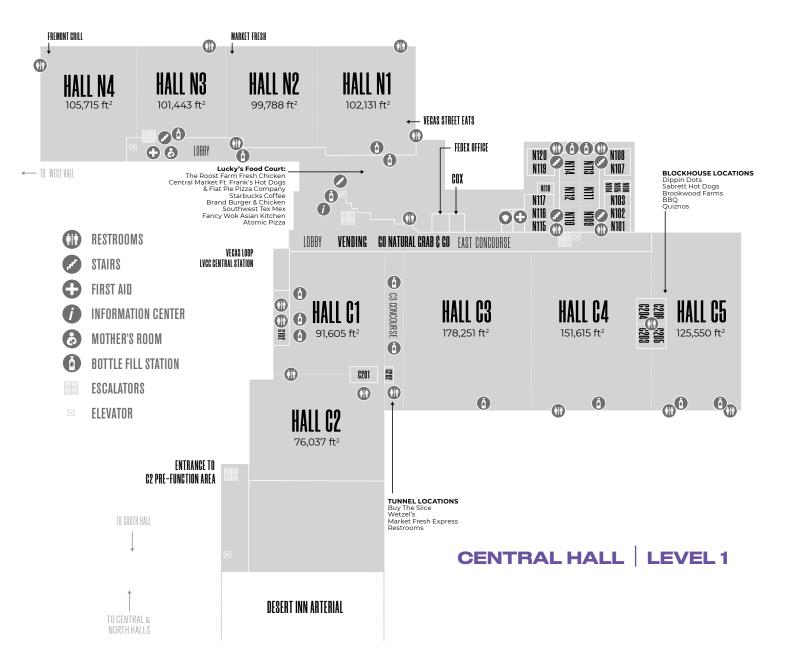






NORTH HALL | LEVEL 1

10



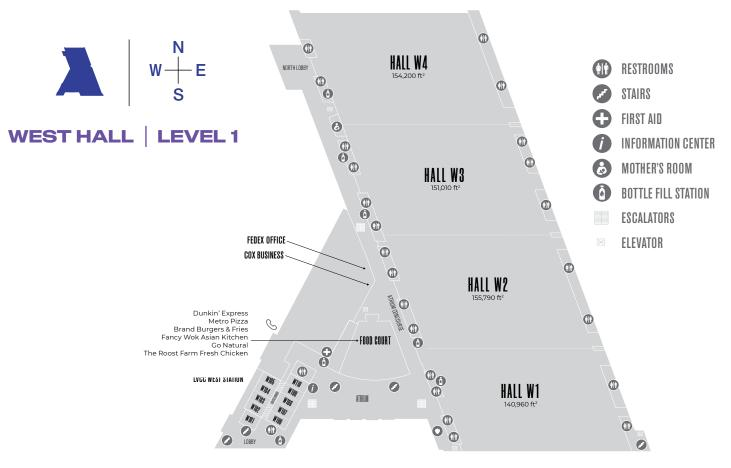
Maps are not to scale.

EXHIBIT HALL INFORMATION

TOTAL ALL HALLS

| EXHIBIT HALL | SQUARE FEET | CEILING HEIGHT |
|-----------------|----------------|-------------------|
| N1 | 102,131 | 35' |
| N2 | 99,788 | 35' |
| N3 | 101,443 | 33' |
| N4 | 105,715 | 33' |
| TOTAL N1-N4 | 409,077 | |
| C1 | 91,605 | 25' |
| C2 | 76,037 | 25' |
| C3 | 178,251 | 31' & 35' |
| C4 | 151,615 | 35' |
| C5 | 125,550 | 35' |
| TOTAL C1-C5 | 623,058 | |
| W1 | 140,960 | 42' |
| W2 | 155,790 | 42' |
| W3 | 151,010 | 42' |
| W4 | 154,200 | 42' |
| TOTAL W1-W4 | 601,960 | |

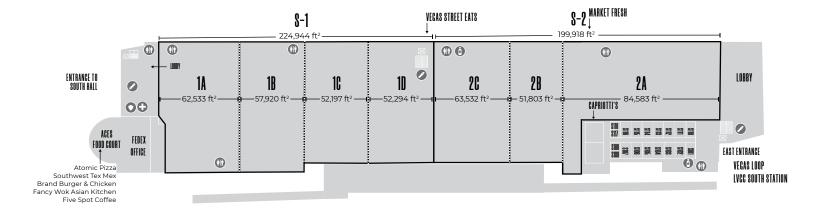
1,634,095



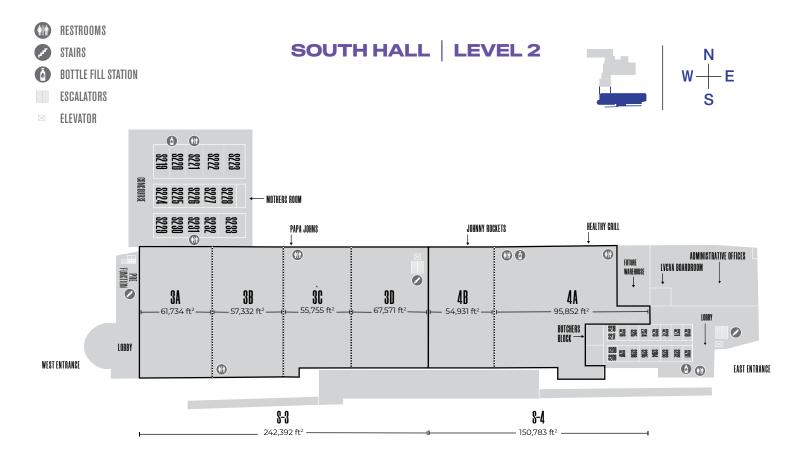
Maps are not to scale.



SOUTH HALL | LEVEL 1



Maps are not to scale.

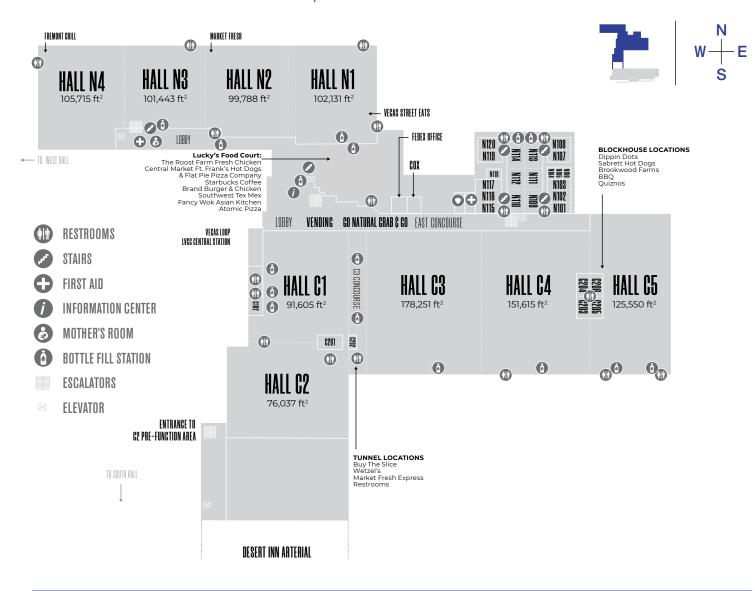


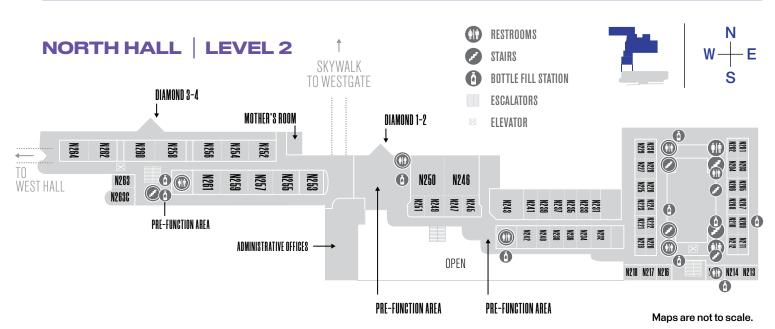
Maps are not to scale.

EXHIBIT HALL INFORMATION

| EXHIBIT HALL | SQUARE FEET | CEILING HEIGHT |
|-----------------|----------------|-------------------|
| S1A | 62,533 | 25' |
| S1B | 57,920 | 25' |
| S1C | 52,197 | 25' |
| S1D | 52,294 | 25' |
| TOTAL S1A-S1D | 224,944 | |
| S2A | 84,583 | 30' |
| S2B | 51,803 | 30' |
| S2C | 63,532 | 30' |
| TOTAL S2A-S2C | 199,918 | |
| S3A | 61,734 | 25' |
| S3B | 57,332 | 25' |
| S3C | 57,755 | 25' |
| S3D | 67,571 | 25' |
| TOTAL S3A-S3D | 244,392 | |
| S4A | 95,852 | 25' |
| S4B | 54,931 | 25' |
| TOTAL S4A-S4B | 150,783 | |
| TOTAL ALL HALLS | 820,037 | |

CENTRAL & NORTH HALL | **LEVEL 1**

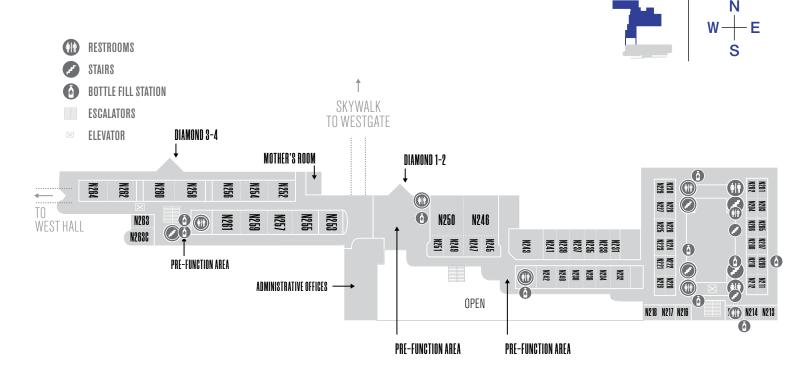




MEETING ROOMS | C102-N212

| MEETING ROOM | ROOM DIMENSION | SQUARE FEET | CEILING HEIGHT | THEATER CAPACITY | CLASSROOM CAPACITY | BANQUET CAPACITY |
|-----------------|-------------------|----------------|-------------------|---------------------|-----------------------|---------------------|
| C102 | 51' x 42' | 2,177 | 10'6" | 147 | 96 | 120 |
| C201 | 54' x 30' | 1,598 | 9'8" | 125 | 48 | 80 |
| C202 | 28' x 29' | 781 | 7'9" | 48 | 20 | 30 |
| C203 | 33' x 26' | 870 | 8'6" | 55 | 32 | 40 |
| C204 | 33' x 26' | 869 | 8'6" | 55 | 32 | 40 |
| C205 | 28' x 35' | 775 | 8'6" | 38 | 24 | 40 |
| C206 | 24' x 36' | 835 | 8'6" | 54 | 32 | 50 |
| N101 | 50' x 40' | 2,020 | 12' | 158 | 80 | 120 |
| N102 | 50' x 39' | 2,038 | 12' | 158 | 80 | 120 |
| N103 | 50' x 39' | 2,026 | 12' | 159 | 80 | 120 |
| N104 | 23' x 19' | 463 | 12' | 28 | 12 | 20 |
| N105 | 23' x 20' | 479 | 12'6" | 21 | 16 | 20 |
| N106 | 23' x 20' | 475 | 12'6" | 21 | 16 | 20 |
| N107 | 50' x 40' | 2,029 | 12'6" | 144 | 72 | 110 |
| N108 | 50' x 39' | 2,030 | 12'6" | 144 | 72 | 110 |
| N109 | 59' x 46' | 2,809 | 20' | 240 | 128 | 180 |
| N110 | 59' x 46' | 2,814 | 20' | 240 | 128 | 180 |
| N111 | 59' x 46' | 2,802 | 20' | 240 | 128 | 180 |
| N112 | 59' x 46' | 2,805 | 20' | 240 | 128 | 180 |
| N113 | 59' x 46' | 2,812 | 20' | 240 | 128 | 180 |
| N114 | 59' x 46' | 2,813 | 20' | 240 | 128 | 180 |
| N115 | 50' x 40' | 2,032 | 12'6" | 144 | 72 | 110 |
| N116 | 50' x 39' | 2,044 | 12'6" | 144 | 72 | 110 |
| N117 | 50' x 39' | 2,027 | 12'6" | 144 | 72 | 110 |
| N118 | 31' x 23' | 727 | 12'6" | 44 | 24 | 30 |
| N119 | 50' x 39' | 2,025 | 12'6" | 144 | 72 | 110 |
| N120 | 50' x 39' | 2,032 | 12'6" | 144 | 72 | 110 |
| N201 | 42' x 27' | 1,065 | 12' | 80 | 40 | 50 |
| N202 | 42' x 28' | 1,069 | 12' | 80 | 40 | 50 |
| N203 | 42' x 27' | 1,060 | 12' | 80 | 40 | 50 |
| N204 | 42' x 28' | 1,065 | 12' | 80 | 40 | 50 |
| N205 | 38' x 27' | 954 | 12' | 70 | 32 | 50 |
| N206 | 38' x 27' | 954 | 12' | 70 | 32 | 50 |
| N207 | 38' x 27' | 969 | 12' | 70 | 32 | 50 |
| N208 | 38' x 27' | 969 | 12' | 70 | 32 | 50 |
| N209 | 43' x 28' | 1,088 | 12' | 80 | 40 | 60 |
| N210 | 43' x 27' | 1,079 | 12' | 80 | 40 | 60 |
| N211 | 43' x 28' | 1,090 | 12' | 80 | 40 | 60 |
| N212 | 43' x 27' | 1,082 | 12' | 80 | 40 | 60 |
| | | | | | | |

NORTH HALL | LEVEL 2



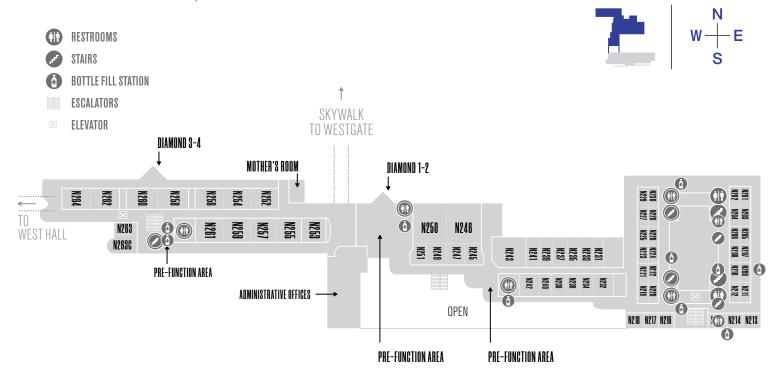
Maps are not to scale.



MEETING ROOMS | N213-N251

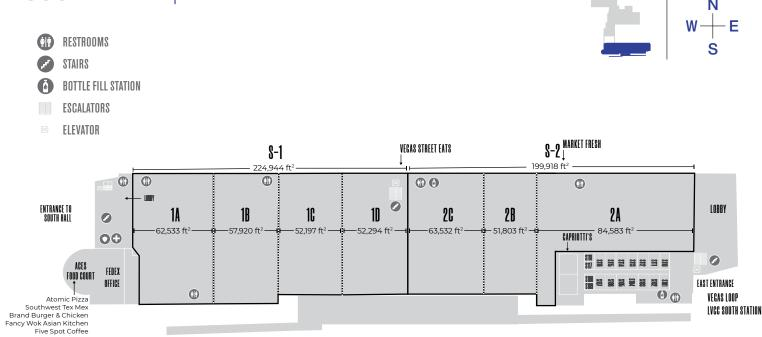
| MEETING ROOM | ROOM DIMENSION | SQUARE FEET | CEILING HEIGHT | THEATER CAPACITY | CLASSROOM CAPACITY | BANQUET CAPACITY |
|-----------------|-------------------|----------------|-------------------|---------------------|-----------------------|---------------------|
| N213 | 41' x 31' | 1,068 | 12' | 84 | 36 | 50 |
| N214 | 30' x 31' | 872 | 12' | 44 | 24 | 40 |
| N215 | 26' x 28' | 755 | 12' | 44 | 24 | 40 |
| N216 | 26' x 20' | 565 | 12' | 28 | 16 | 30 |
| N217 | 30' x 31' | 857 | 12' | 52 | 24 | 50 |
| N218 | 40' x 31' | 1,055 | 12' | 72 | 32 | 50 |
| N219 | 43' x 27' | 1,086 | 12' | 80 | 40 | 50 |
| N220 | 43' x 27' | 1,086 | 12' | 80 | 40 | 50 |
| N221 | 43' x 27' | 1,076 | 12' | 80 | 40 | 50 |
| N222 | 43' x 27' | 1,075 | 12' | 80 | 40 | 50 |
| N223 | 38' x 27' | 956 | 12' | 70 | 32 | 50 |
| N224 | 38' x 27' | 963 | 12' | 70 | 32 | 50 |
| N225 | 38' x 27' | 955 | 12' | 70 | 32 | 50 |
| N226 | 38' x 27' | 964 | 12' | 70 | 32 | 50 |
| N227 | 42' x 27' | 1,061 | 12' | 80 | 40 | 50 |
| N228 | 42' x 27' | 1,052 | 12' | 80 | 40 | 50 |
| N229 | 42' x 27' | 1,067 | 12' | 80 | 40 | 50 |
| N230 | 42' x 27' | 1,059 | 12' | 80 | 40 | 50 |
| N231 | 47' x 25' | 1,155 | 13' | 84 | 48 | 60 |
| N232 | 45' x 43' | 1,879 | 13' | 160 | 80 | 120 |
| N233 | 47' x 30' | 1,379 | 13' | 111 | 48 | 70 |
| N234 | 43' x 30' | 1,217 | 13' | 91 | 40 | 70 |
| N235 | 47' x 30' | 1,379 | 13' | 111 | 48 | 70 |
| N236 | 43' x 30' | 1,212 | 13' | 85 | 40 | 70 |
| N237 | 47' x 30' | 1,381 | 13' | 111 | 40 | 70 |
| N238 | 43' x 29' | 1,206 | 13' | 85 | 32 | 60 |
| N239 | 47' x 30' | 1,379 | 13' | 111 | 60 | 60 |
| N240 | 43' x 30' | 1,219 | 13' | 78 | 60 | 50 |
| N241 | 47' x 31' | 1,380 | 13' | 106 | 60 | 70 |
| N242 | 43' x 43' | 1,829 | 13' | 139 | 80 | 100 |
| N243 | 50' x 48' | 2,298 | 12'6" | 187 | 92 | 120 |
| N245 | 45' x 37' | 1,647 | 19' | 105 | 64 | 80 |
| N246 | 77' x 67' | 5,206 | 19' | 493 | 284 | 330 |
| N247 | 45' x 40' | 1,718 | 19' | 119 | 80 | 90 |
| N249 | 45' x 44' | 1,903 | 19' | 135 | 80 | 90 |
| N250 | 77' x 67' | 5,197 | 19' | 493 | 264 | 320 |
| N251 | 45' x 39' | 1,640 | 19' | 92 | 76 | 80 |

NORTH HALL | LEVEL 2



Maps are not to scale.

SOUTH HALL | LEVEL 1



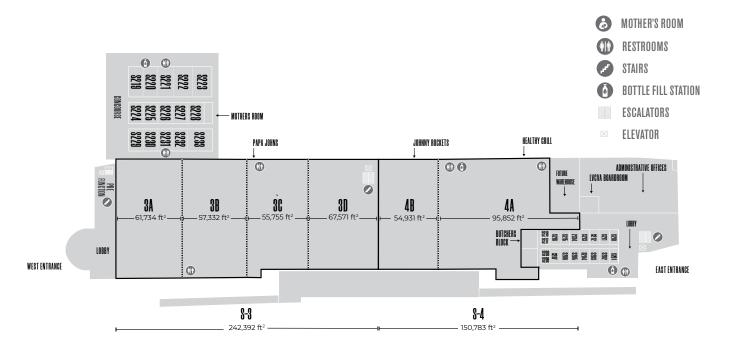
Maps are not to scale.

MEETING ROOMS | N252-S118

| MEETING ROOM | ROOM DIMENSION | SQUARE FEET | CEILING HEIGHT | THEATER CAPACITY | CLASSROOM CAPACITY | BANQUET CAPACITY |
|-----------------|-------------------|----------------|-------------------|---------------------|-----------------------|---------------------|
| N252 | 58' x 47' | 2,618 | 17' | 232 | 128 | 130 |
| N253 | 60'9" x 55' | 3,218 | 17' | 282 | 180 | 180 |
| N254 | 59' x 47' | 2,675 | 17' | 234 | 136 | 130 |
| N255 | 55' x 55' | 2,934 | 17' | 256 | 132 | 160 |
| N256 | 62' x 47' | 2,805 | 17' | 253 | 144 | 170 |
| N257 | 59' x 55' | 3,180 | 17' | 284 | 160 | 180 |
| N258 | 63' x 47' | 2,769 | 17' | 254 | 136 | 150 |
| N259 | 59' x 55' | 3,152 | 17' | 273 | 148 | 170 |
| N260 | 65' x 47' | 2,893 | 17' | 245 | 128 | 170 |
| N261 | 56' x 55' | 2,976 | 17' | 255 | 132 | 180 |
| N262 | 61' x 47' | 2,757, | 17' | 256 | 128 | 170 |
| N263 | 45' x 43' | 1,945 | 17' | 144 | 96 | 110 |
| N263C | 29' x 59' | 1,605 | 17' | 138 | 72 | 80 |
| N264 | 53' x 47' | 2,396 | 17' | 214 | 104 | 130 |
| DIAMOND 1 | 41' x 26' | 598 | 9' | 20 | N/A | 20 |
| DIAMOND 2 | 27' x 26' | 408 | 9' | 20 | N/A | 20 |
| DIAMOND 3 | 27' x 30' | 443 | 10' | 20 | N/A | 20 |
| DIAMOND 4 | 27' x 30' | 444 | 10' | 20 | N/A | 20 |
| S101 | 29' x 21' | 608 | 13' | 38 | 24 | 30 |
| S102 | 29' x 44' | 1,227 | 15' | 78 | 40 | 60 |
| S103 | 29' x 44' | 1,227 | 15' | 78 | 40 | 60 |
| S104 | 29' x 44' | 1,227 | 15' | 78 | 40 | 60 |
| S105 | 29' x 44' | 1,229 | 15' | 78 | 40 | 60 |
| S106 | 29' x 44' | 1,227 | 15' | 78 | 40 | 60 |
| S107 | 29' x 44' | 1,227 | 15' | 78 | 40 | 60 |
| S108 | 31' x 21' | 633 | 13' | 35 | 24 | 40 |
| S109 | 31' x 22' | 618 | 13' | 33 | 24 | 30 |
| S110 | 29' x 44' | 1,237 | 13' | 78 | 40 | 60 |
| S111 | 29' x 44' | 1,225 | 15' | 78 | 40 | 60 |
| S112 | 29' x 44' | 1,227 | 15' | 78 | 40 | 60 |
| S113 | 29' x 44' | 1,224 | 15' | 78 | 40 | 60 |
| S114 | 29' x 44' | 1,229 | 15' | 78 | 40 | 60 |
| S115 | 29' x 44' | 1,226 | 15' | 78 | 40 | 60 |
| S116 | 29' x 44' | 1,228 | 15' | 78 | 40 | 60 |
| S117 | 31' x 22' | 636 | 13' | 32 | 24 | 30 |
| S118 | 31' x 21' | 611 | 13' | 30 | 16 | 30 |

SOUTH HALL | LEVEL 2





Maps are not to scale.



MEETING ROOMS | S201-S233

| MEETING ROOM | ROOM DIMENSION | SQUARE FEET | CEILING HEIGHT | THEATER CAPACITY | CLASSROOM CAPACITY | BANQUET CAPACITY |
|-----------------|-------------------|----------------|-------------------|---------------------|-----------------------|---------------------|
| S201 | 34' x 21' | 709 | 13' | 45 | 28 | 40 |
| S202 | 29' x 44' | 1,223 | 15' | 78 | 36 | 60 |
| S203 | 29' x 44' | 1,215 | 15' | 78 | 36 | 60 |
| S204 | 29' x 43' | 1,221 | 15' | 78 | 36 | 60 |
| S205 | 29' x 43' | 1,216 | 15' | 78 | 36 | 60 |
| S206 | 29' x 44 | 1,221 | 15' | 78 | 36 | 60 |
| S207 | 29' x 44 | 1,220 | 15' | 78 | 36 | 60 |
| S208 | 31' x 21' | 637 | 13' | 35 | 24 | 30 |
| S209 | 31' x 22' | 617 | 13' | 37 | 16 | 20 |
| S210 | 34' x 44' | 1,354 | 13' | 89 | 48 | 80 |
| S211 | 29' x 44' | 1,229 | 15' | 78 | 36 | 60 |
| S212 | 29' x 44 | 1,230 | 15' | 78 | 36 | 60 |
| S213 | 29' x 44 | 1,182 | 15' | 78 | 32 | 60 |
| S214 | 29' x 44 | 1,181 | 15' | 78 | 32 | 60 |
| S215 | 29' x 44 | 1,230 | 15' | 78 | 36 | 60 |
| S216 | 29' x 44 | 1,233 | 15' | 78 | 36 | 60 |
| S217 | 31' x 21' | 639 | 13' | 35 | 16 | 30 |
| S218 | 31' x 22' | 622 | 13' | 35 | 16 | 30 |
| S219 | 45' x 95' | 4,228 | 18' | 380 | 224 | 220 |
| S220 | 45' x 97' | 4,194 | 18' | 414 | 224 | 220 |
| S221 | 44' x 97' | 4,216 | 18' | 353 | 208 | 220 |
| S222 | 60' x 97' | 5,599 | 18' | 475 | 256 | 270 |
| S223 | 61' x 97' | 5,680 | 18' | 520 | 336 | 280 |
| S224 | 45' x 52' | 2,296 | 18' | 160 | 116 | 120 |
| S225 | 45' x 52' | 2,245 | 18' | 160 | 112 | 110 |
| S226 | 44' x 52' | 2,240 | 18' | 160 | 116 | 110 |
| S227 | 45' x 52' | 2,245 | 18' | 160 | 116 | 110 |
| S228 | 56' x 52' | 2,781 | 18' | 200 | 144 | 140 |
| S229 | 45' x 66' | 2,937 | 18' | 260 | 144 | 170 |
| S230 | 44' x 66' | 2,868 | 18' | 234 | 144 | 150 |
| S231 | 45' x 66' | 2,876 | 18' | 234 | 144 | 150 |
| S232 | 45' x 66' | 2,882 | 18' | 252 | 144 | 150 |
| S233 | 76' x 66' | 4,921 | 18' | 468 | 240 | 290 |

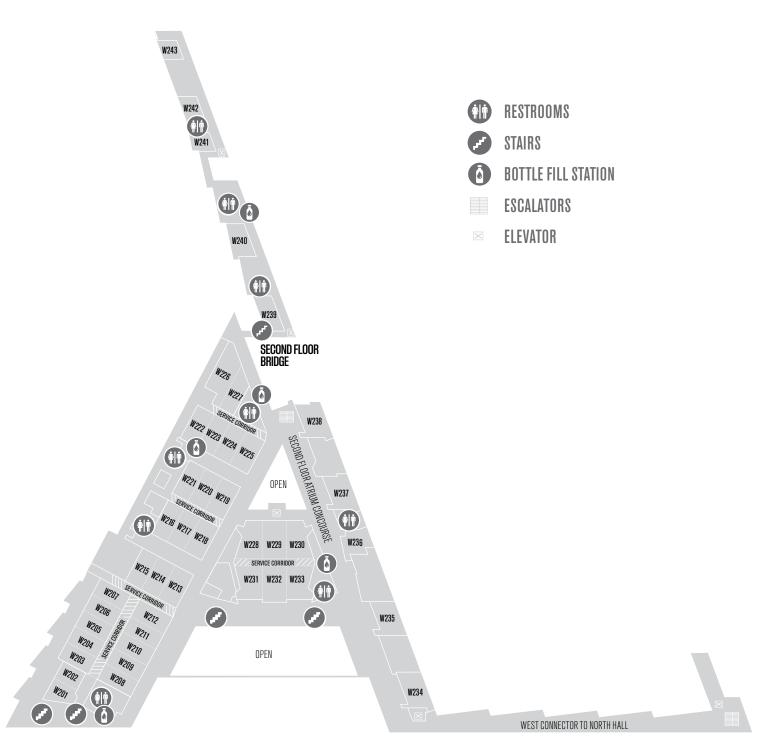
WEST HALL | LEVEL 1 & 2 RESTROOMS STAIRS FIRST AID INFORMATION CENTER MOTHER'S ROOM **BOTTLE FILL STATION LEVEL 2** ESCALATORS ■ ELEVATOR SECOND FLOOR BRIDGE **LEVEL 1** HALL W4 NORTH LOBBY 154,200 ft² 0 OPEN 6 HALL W3 151,010 ft² FEDEX OFFICE COX BUSINESS -HALL W2 155,790 ft² Dunkin' Express Metro Pizza Brand Burgers & Fries Fancy Wok Asian Kitchen Go Natural The Roost Farm Fresh Chicken VEGAS LOOP LVCC WEST STATION HALL W1 140,960 ft² 0 Maps are not to scale.

MEETING ROOMS | W101-W218

| MEETING ROOM | ROOM DIMENSION | SQUARE FEET | CEILING HEIGHT | THEATER CAPACITY | CLASSROOM CAPACITY | BANQUET CAPACITY |
|-----------------|-------------------|----------------|-------------------|---------------------|-----------------------|---------------------|
| W101 | 51' x 42' | 1,847 | 21' | 92 | 48 | 80 |
| W102 | 52' x 28' | 1,458 | 21' | 110 | 44 | 70 |
| W103 | 52' x 30' | 1,492 | 21' | 110 | 44 | 70 |
| W104 | 52' x 30' | 1,497 | 21' | 110 | 44 | 70 |
| W105 | 52' x 28' | 1,460 | 21' | 113 | 44 | 70 |
| W102-105 | _ | 5,907 | 21' | _ | _ | _ |
| W106 | 58' x 28' | 1,642 | 21' | 128 | 52 | 70 |
| W107 | 58' x 30' | 1,685 | 21' | 128 | 52 | 70 |
| W108 | 58' x 30' | 1,685 | 21' | 128 | 52 | 70 |
| W109 | 58' x 30' | 1,685 | 21' | 128 | 52 | 70 |
| W110 | 60' x 29' | 1,713 | 21' | 128 | 52 | 70 |
| W106-110 | _ | 8,410 | 21' | _ | _ | _ |
| W102-110 | _ | 16,108 | 21' | _ | _ | _ |
| W201 | 41' x 32' | 1,559 | 20' | 60 | 48 | 60 |
| W202 | 40' x 33' | 1,343 | 20' | 84 | 48 | 60 |
| W201-202 | _ | 2,902 | 20' | _ | _ | _ |
| W203 | 55' x 29' | 1,571 | 21' | 122 | 52 | 70 |
| W204 | 55' x 30' | 1,585 | 21' | 120 | 52 | 70 |
| W205 | 55' x 30' | 1,585 | 21' | 120 | 52 | 70 |
| W206 | 55' x 30' | 1,585 | 21' | 120 | 52 | 70 |
| W207 | 55' x 28' | 1,565 | 21' | 128 | 52 | 70 |
| W203-207 | _ | 7,891 | 21' | _ | _ | _ |
| W208 | 58' x 29' | 1,704 | 21' | 136 | 56 | 70 |
| W209 | 58' x 30' | 1,718 | 21' | 136 | 52 | 70 |
| W210 | 58' x 30' | 1,718 | 21' | 136 | 52 | 70 |
| W211 | 58' x 30' | 1,718 | 21' | 136 | 52 | 70 |
| W212 | 58' x 28' | 1,650 | 21' | 140 | 52 | 70 |
| W208-212 | _ | 8,508 | 21' | _ | _ | _ |
| W203-212 | _ | 18,649 | 21' | _ | _ | _ |
| W213 | 55' x 31' | 1,937 | 20' | 129 | 56 | 80 |
| W214 | 55' x 29' | 1,726 | 20' | 136 | 56 | 80 |
| W215 | 55' x 29' | 1,739 | 20' | 136 | 56 | 80 |
| W213-215 | | 5,402 | 20' | | | |
| W216 | 58' x 28' | 1,807 | 20' | 141 | 56 | 80 |
| W217 | 58' x 29' | 1,829 | 20' | 141 | 56 | 80 |
| W218 | 58' x 28' | 1,752 | 20' | 141 | 56 | 80 |
| W216-218 | _ | 5,388 | 20' | _ | _ | _ |



MEETING ROOMS | W219-W243

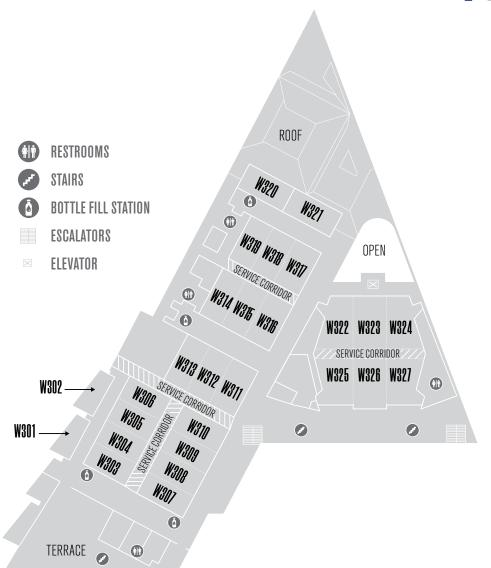


| W219 W220 | 54' x 30' 54' x 29' | 1,903 | | | | |
|--------------|------------------------|--------|-----|-----|--------------|-----|
| W220 | 54' x 29' | | 20' | 127 | 56 | 80 |
| | | 1,726 | 20' | 129 | 56 | 80 |
| W221 | 54' x 29' | 1,724 | 20' | 129 | 56 | 80 |
| W219-221 | _ | 5,353 | 20' | _ | | _ |
| W222 | 55' x 33' | 1,955 | 20' | 126 | 56 | 80 |
| W223 | 55' x 29' | 1,722 | 20' | 129 | 56 | 80 |
| W224 | 55' x 29' | 1,736 | 20' | 129 | 56 | 80 |
| W225 | 55' x 33' | 1,912 | 20' | 129 | 56 | 80 |
| W222-225 | _ | 7,325 | 20' | _ | _ | _ |
| W226 | 83' x 33' | 2,672 | 20' | 165 | 64 | 100 |
| W227 | 65' x 28' | 1,817 | 20' | 119 | 56 | 80 |
| W226-227 | _ | 4,489 | 20' | _ | _ | _ |
| W228 | 62' x 37' | 2,385 | 21' | 152 | 92 | 110 |
| W229 | 62' x 38' | 2,275 | 21' | 166 | 88 | 120 |
| W230 | 62' x 36' | 2,284 | 21' | 148 | 88 | 110 |
| W228-230 | _ | 6,944 | 21' | _ | _ | _ |
| W231 | 53' x 38' | 2,228 | 21' | 160 | 88 | 100 |
| W232 | 59' x 39' | 2,296 | 21' | 184 | 116 | 120 |
| W233 | 53' x 37' | 2,120 | 21' | 151 | 88 | 100 |
| W231-233 | _ | 6,644 | 21' | _ | _ | _ |
| W228-233 | _ | 15,245 | 21' | _ | _ | _ |
| W234 | 56' x 37' | 2,273 | 11' | 129 | 56 | 80 |
| W235 | 56' x 36' | 2,180 | 11' | 144 | 72 | 80 |
| W236 | 45' x 36' | 1,657 | 11' | 58 | 28 | 50 |
| W237 | 55' x 36' | 2,197 | 11' | 144 | 72 | 80 |
| W238 | 57' x 36' | 2,245 | 11' | 132 | 56 | 70 |
| W239 | 55' x 25' | 1,369 | 11' | 99 | 48 | 40 |
| W240 | 54' x 25' | 1,452 | 11' | 95 | 44 | 40 |
| W241 | 34' x 26" | 906 | 11' | 45 | 36 | 40 |
| W242 | 51' x 25' | 1,236 | 11' | 74 | 44 | 40 |
| W243 | 31' x 25' | 770 | 11' | 41 | 28 | 30 |


Maps are not to scale.

WEST HALL | LEVEL 3





Maps are not to scale.



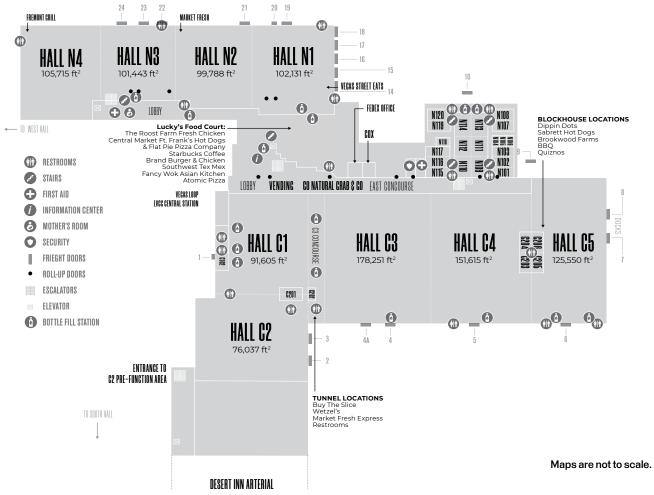
MEETING ROOMS | W301-W327

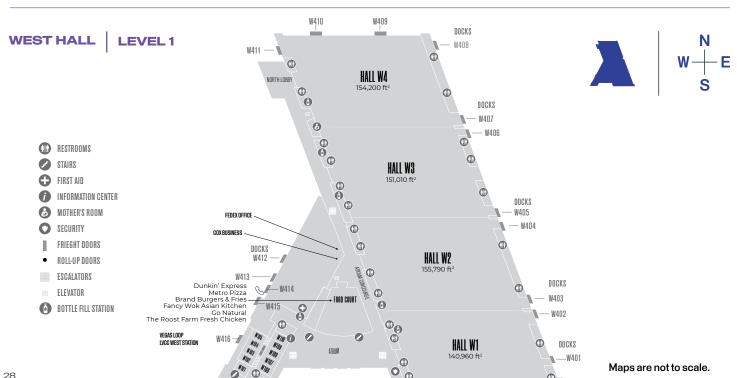
| MEETING ROOM | ROOM DIMENSION | SQUARE FEET | CEILING HEIGHT | THEATER CAPACITY | CLASSROOM CAPACITY | BANQUET CAPACITY |
|-----------------|-------------------|----------------|-------------------|---------------------|-----------------------|---------------------|
| W301 | 50' x 20' | 1,035 | 21' | 65 | 28 | 40 |
| W302 | 50' x 20' | 1,032 | 21' | 65 | 28 | 40 |
| W303 | 54' x 27' | 1,475 | 21' | 113 | 48 | 70 |
| W304 | 54' x 30' | 1,569 | 21' | 120 | 48 | 70 |
| W305 | 54' x 30' | 1,569 | 21' | 120 | 48 | 70 |
| W306 | 54' x 28' | 1,573 | 21' | 120 | 48 | 70 |
| W303-306 | _ | 6,186 | 21' | <u> </u> | _ | _ |
| W307 | 58' x 27' | 1,611 | 21' | 126 | 56 | 70 |
| W308 | 58' x 30' | 1,724 | 21' | 134 | 52 | 70 |
| W309 | 58' x 30' | 1,724 | 21' | 134 | 52 | 70 |
| W310 | 58' x 28' | 1,679 | 21' | 134 | 56 | 70 |
| W307-310 | _ | 6,738 | 21' | _ | _ | _ |
| W303-310 | _ | 14,735 | 21' | _ | _ | _ |
| W311 | 55' x 31x' | 1,797 | 21' | 126 | 56 | 80 |
| W312 | 55' x 29' | 1,743 | 21' | 129 | 56 | 80 |
| W313 | 55' x 28' | 1,709 | 21' | 129 | 56 | 80 |
| W311-313 | _ | 5,249 | 21' | _ | _ | _ |
| W314 | 58' x 28' | 1,787 | 21' | 141 | 56 | 80 |
| W315 | 58' x 29' | 1,829 | 21' | 141 | 56 | 80 |
| W316 | 58' x 31' | 1,943 | 21' | 141 | 56 | 80 |
| W314-316 | | 5,559 | 21' | | | |
| W317 | 51' x 31' | 1,854 | 21' | 120 | 56 | 70 |
| W318 | 51' x 29' | 1,661 | 21' | 120 | 56 | 70 |
| W319 | 52' x 28' | 1,635 | 21' | 120 | 56 | 70 |
| W317-319 | _ | 5,150 | 21' | _ | _ | _ |
| W320 | 60' x 28' | 1,771 | 21' | 133 | 56 | 80 |
| W321 | 60' x 28' | 1,788 | 21' | 133 | 56 | 80 |
| W322 | 62' x 35' | 2,386 | 21' | 147 | 92 | 110 |
| W323 | 62' x 38' | 2,294 | 21' | 166 | 84 | 120 |
| W324 | 62' x 35' | 2,336 | 21' | 147 | 84 | 110 |
| W322-324 | _ | 7,016 | 21' | _ | _ | _ |
| W325 | 52' x 36' | 2,167 | 21' | 143 | 84 | 100 |
| W326 | 59' x 39' | 2,262 | 21' | 166 | 116 | 120 |
| W327 | 52' x 36' | 2,118 | 21' | 143 | 84 | 100 |
| W325-327 | _ | 6,547 | 21' | _ | | |
| W322-327 | _ | 15,217 | 21' | _ | _ | _ |
| TERRACE | _ | _ | _ | _ | _ | _ |

FREIGHT & ROLL-UP DOORS | MAPS





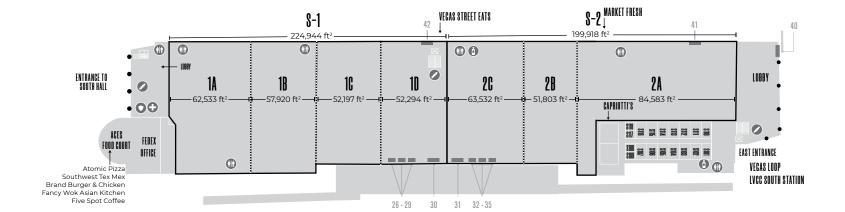






SOUTH HALL | LEVEL 1

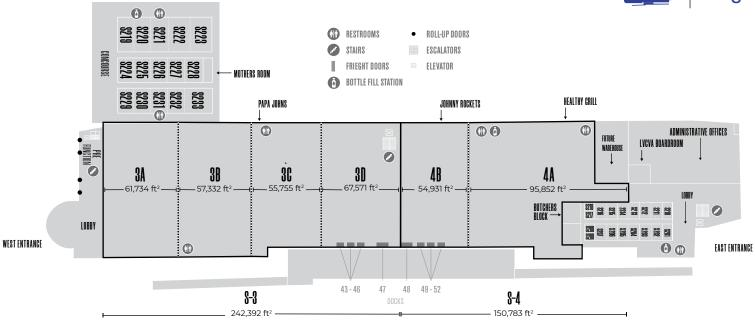
FRIEGHT DOORS RESTROOMS STAIRS ROLL-UP DOORS ♣ FIRST AID ESCALATORS SECURITY BOTTLE FILL STATION



Maps are not to scale.

SOUTH HALL | LEVEL 2





Maps are not to scale.

Transportation VEGAS LOOP AT LAS VEGAS CONVENTION CENTER



THE VEGAS LOOP AT THE LVCC REDUCES A 25-MINUTE WALK TO A LESS THAN TWO-MINUTE RIDE.

Vegas Loop at the LVCC is an underground green transportation system designed by Elon Musk's The Boring Company and consists of approximately 3 miles of tunnels, built to accommodate allelectric zero emissions Tesla vehicles driving at speeds of up to 35 mph. The LVCC portion of the system is designed to transport more than 4,400 convention attendees per hour between four stations across the 200-acre Las Vegas Convention Center campus in a fun and convenient way, free of charge!

Vegas Loop at the LVCC inspired a larger effort of underground transportation throughout the destination, easing traffic congestion and transporting visitors in a convenient, entertaining and Only Vegas way. In June 2022, Resorts World Las Vegas - Hilton, Conrad & Crockfords became the first resort property to open its own Vegas Loop station. The Resorts World Station connects directly to the LVCC campus and will eventually connect to the larger Vegas Loop system. The next stations to come online in 2024 include Westgate Station, (approx. 3 miles) and Vegas Loop Encore Station (approx. 3.4 miles). The Boring Company plans to expand throughout the resort corridor, including downtown Las Vegas, Allegiant Stadium, UNLV and Harry Reid International Airport.

There is no charge to travel between stations at LVCC. Visit lvloop.com/tickets to purchase tickets for rides to or from any station outside of the LVCC campus. Hours of operation will vary based upon event calendar at the Las Vegas Convention Center.

LAS VEGAS MONORAIL

The Las Vegas Monorail provides a quick and convenient connection along the Las Vegas Strip, linking riders to world-class restaurants, shows, shops, day/nightclubs, spas, hotels and casinos. Directly connected to the LVCC, as well as several resort hotels, the Monorail is the most convenient way to get around the Strip in just minutes – without the hassles of traffic or wasting time. Trains arrive every four to eight minutes at each of the seven stations, including:

- MGM Grand Station
- Horseshoe/Paris Las Vegas Station
- Flamingo/Caesars Palace Station
- Harrah's/The LINQ Station
- Boingo Station at Las Vegas Convention Center Station
- Westgate Resort & Casino Station
- SAHARA Las Vegas Station

As one of Las Vegas' "green" public transportation choices, the Monorail's electric trains include zero-emissions vehicles and provide significant reductions in vehicle miles and emissions for our Southern Nevada community. From a sustainability perspective, every attendee who rides the Monorail instead of taking a shuttle, cab or other vehicle reduces greenhouse gas emissions by about 1.6 ounces for every ride. Over the course of an average show or average stay length in Las Vegas, this equals about a pound of emissions reduction just from one round trip each day of their stay. It also eliminates trips on congested roadways, making the entire roadway network more efficient.

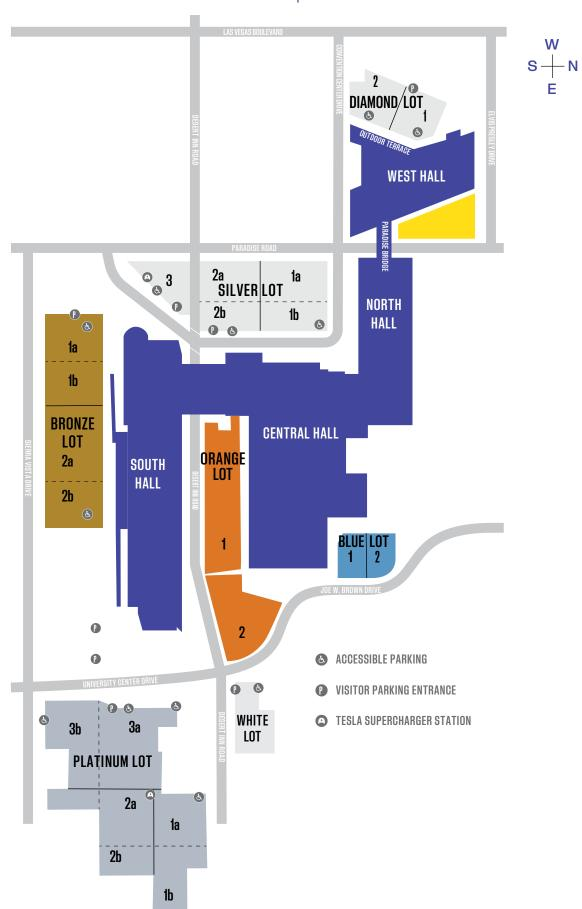
The Monorail offers exclusive discounts to conventions and groups within the resort corridor to augment any transportation plan. Opportunities range from discount shopping carts for attendees and exhibitors, integrating Monorail tickets into show registration and show badges, and numerous sponsorship and advertising options. The Monorail is also part of the new Show Your Badge and Save Program!

Visit lymonorail.com/vegas-conventions or contact sales@lymonorail.com for more information.





LAS VEGAS CONVENTION CENTER | CAMPUS



PARKING LOTS | INFORMATION FOR LEASABLE SPACE

| SILVER LOT 1 B SILVER LOT 1 SUBTOTAL SILVER LOT 2 A SILVER LOT 2 SUBTOTAL SILVER LOT 2 SUBTOTAL SILVER LOT 3 SILVER LOT 1-3 TOTAL BRONZE LOT 1 A BRONZE LOT 1 SUBTOTAL BRONZE LOT 2 A BRONZE LOT 2 B BRONZE LOT 2 SUBTOTAL BRONZE LOT 2 SUBTOTAL | 104,332 ft2 75,203 ft² 179,535 ft² 80,511 ft² 44,041 ft² 124,552 ft² 91,361 ft² 395,448 ft² 108,404 ft² 113,997 ft² | 275 221 496 204 137 341 183 1,020 |
|--|--|--|
| SILVER LOT 1 SUBTOTAL SILVER LOT 2 A SILVER LOT 2 SUBTOTAL SILVER LOT 3 SILVER LOT 1-3 TOTAL BRONZE LOT 1 A BRONZE LOT 1 SUBTOTAL BRONZE LOT 2 A BRONZE LOT 2 B BRONZE LOT 2 SUBTOTAL BRONZE LOT 2 SUBTOTAL | 179,535 ft ² 80,511 ft ² 44,041 ft ² 124,552 ft ² 91,361 ft ² 395,448 ft ² 108,404 ft ² | 496 204 137 341 183 1,020 |
| SILVER LOT 2 A SILVER LOT 2 SUBTOTAL SILVER LOT 3 SILVER LOT 1-3 TOTAL BRONZE LOT 1 A BRONZE LOT 1 B BRONZE LOT 1 SUBTOTAL BRONZE LOT 2 A BRONZE LOT 2 B BRONZE LOT 2 SUBTOTAL BRONZE LOT 2 SUBTOTAL | 80,511 ft ² 44,041 ft ² 124,552 ft ² 91,361 ft ² 395,448 ft ² 108,404 ft ² | 204 137 341 183 1,020 |
| SILVER LOT 2 SUBTOTAL SILVER LOT 3 SILVER LOT 1-3 TOTAL BRONZE LOT 1 A BRONZE LOT 1 SUBTOTAL BRONZE LOT 2 A BRONZE LOT 2 B BRONZE LOT 2 SUBTOTAL BRONZE LOT 2 SUBTOTAL | 44,041 ft ² 124,552 ft ² 91,361 ft ² 395,448 ft ² 108,404 ft ² | 137 341 183 1,020 |
| SILVER LOT 2 SUBTOTAL SILVER LOT 1-3 TOTAL BRONZE LOT 1 A BRONZE LOT 1 B BRONZE LOT 1 SUBTOTAL BRONZE LOT 2 A BRONZE LOT 2 B BRONZE LOT 2 SUBTOTAL BRONZE LOT 2 SUBTOTAL | 124,552 ft ² 91,361 ft ² 395,448 ft ² 108,404 ft ² | 341 183 1,020 |
| SILVER LOT 3 SILVER LOT 1-3 TOTAL BRONZE LOT 1 A BRONZE LOT 1 SUBTOTAL BRONZE LOT 2 A BRONZE LOT 2 B BRONZE LOT 2 SUBTOTAL BRONZE LOT 2 SUBTOTAL | 91,361 ft² 395,448 ft² 108,404 ft² | 183 1,020 |
| BRONZE LOT 1-3 TOTAL BRONZE LOT 1 B BRONZE LOT 1 SUBTOTAL BRONZE LOT 2 A BRONZE LOT 2 B BRONZE LOT 2 SUBTOTAL BRONZE LOT 2 TOTAL | 395,448 ft² 108,404 ft² | 1,020 |
| BRONZE LOT 1 A BRONZE LOT 1 B BRONZE LOT 1 SUBTOTAL BRONZE LOT 2 A BRONZE LOT 2 B BRONZE LOT 2 SUBTOTAL BRONZE LOT 2 SUBTOTAL | 108,404 ft ² | , |
| BRONZE LOT 1 SUBTOTAL BRONZE LOT 2 A BRONZE LOT 2 B BRONZE LOT 2 SUBTOTAL BRONZE 1-2 TOTAL | | _ |
| BRONZE LOT 1 SUBTOTAL BRONZE LOT 2 A BRONZE LOT 2 B BRONZE LOT 2 SUBTOTAL BRONZE 1-2 TOTAL | 113,997 ft ² | 253 |
| BRONZE LOT 2 A BRONZE LOT 2 B BRONZE LOT 2 SUBTOTAL BRONZE 1-2 TOTAL | | 293 |
| BRONZE LOT 2 B BRONZE LOT 2 SUBTOTAL BRONZE 1-2 TOTAL | 222,401 ft² | 546 |
| BRONZE LOT 2 SUBTOTAL BRONZE 1-2 TOTAL | 110,107 ft² | 283 |
| BRONZE 1-2 TOTAL | 67,183 ft ² | 130 |
| | 177,290 ft² | 413 |
| DI 4711111 07 1 4 | 399,691 ft² | 959 |
| PLATINUM LOT 1 A | 95,045 ft² | 295 |
| PLATINUM LOT 1B | 96,068 ft ² | 205 |
| PLATINUM LOT 1 SUBTOTAL | 191,113 ft² | 500 |
| PLATINUM LOT 2 A | 142,351 ft ² | 333 |
| PLATINUM LOT 2 B | 58,880 ft ² | 132 |
| PLATINUM LOT 2 SUBTOTAL | 201,231 ft² | 465 |
| PLATINUM LOT 3 A | 163,487 ft² | 479 |
| PLATINUM LOT 3 B | 193,699 ft ² | 388 |
| PLATINUM LOT 3 SUBTOTAL | 357,186 ft² | 867 |
| PLATINUM 1-3 TOTAL | 749,530 ft² | 1,832 |
| DIAMOND LOT 1** | 87,726 ft ² | 276 |
| DIAMOND LOT 2** | 90,722 ft ² | 280 |
| DIAMOND 1-2 TOTAL | 178,488 ft² | 544 |
| BLUE LOT 1 | 54,182 ft ² | 140 |
| BLUE LOT 2 | 42,836 ft ² | 100 |
| BLUE 1-2 TOTAL | 97,018 ft² | 245 |
| ORANGE LOT 1 | 221,603 ft ² | 332 |
| ORANGE LOT 2 | 137,409 ft ² | 250 |
| ORANGE 1-2 TOTAL | | |
| WHITE LOT PARKING LOTS TOTAL | 226,267 ft² 87,940 ft² | 582 117 |

^{*}When lot is leased in its entirety, additional space is available.

^{*}Silver Lot – Additional space: 19,396 ft², 7 parking spaces | *Bronze Lot – Additional space: 55,917 ft²

^{**}Currently under construction

BULLDING PARTNERS & SERVICES

DIGITAL ADVERTISING

Contact your LVCC sales representative for more information.

SUPPLEMENTAL STAFFING SUPPORT

Phone: 702-386-7828

We're to help, and our staff of skilled professionals will help you hit the ground running with supplemental registration assistance.



SODEXO LIVE!

Phone: 702-943-6779 | Email: exhibitorcateringlvcc@sodexo.com

Sodexo Live! offers options to guests in various outlets throughout the Convention Center as well as on-site catering. Our team will work closely with yours to fully customize menus for your event's specific needs. The culinary team is ready to craft any creative theming that will align with your event's overall experience.

SHOW YOUR BADGE & SAVE

Show your badge and save! The LVCVA has negotiated some fantastic discounts around Las Vegas exclusive to our convention and meetings visitors, making it convenient for show organizers to deliver added value directly to attendees.



Delegates will enjoy easy access to exclusive discounts on dining, entertainment, attractions, tours and more, ensuring both a productive and unforgettable stay in the world's No.1

Tradeshow destination!

Interested show organizers should scan QR code to submit an interest form. For questions or more information, contact Jennifer Wilson: jwilson@lvcva.com.

EXHIBITOR HOSPITALITY

Sodexo Live! can help you do more on the floor. Make your brand a destination with our exhibitor services designed to perk up your meetings or drive traffic to your booth.

- Need an in-booth café and espresso setup to capture attention and keep your clients fueled?
- How about catering or boxed meals to make sure that your event team isn't going hungry?

From engaging after-hours receptions to easy ordering of delicious meals for clients and staff, the Sodexo Live! team is dedicated to make the most of every moment. Contact our exhibitor sales team at

exhibitorcateringlvcc@sodexo.com or order online: lvcvaexpresscatering.ezplanit.com.

RESTAURANTS, CAFÉS AND RETAIL DINING

Conveniently located throughout the center in the exhibit halls, as well as two designated eat-in markets, the dining options are casual and accessible with a tantalizing array of local and global flavors.

HIGHLIGHTS INCLUDE:

Starbucks - Favorite stop for coffee, espresso, tea and bakery goods

Lucky's Food Court (Level 1, located off the Grand Lobby) features:
The Roost Farm Fresh Chicken, Central Market Ft. Frank's Hot Dogs & Flat Pie
Pizza Company, Starbucks Coffee, Brand Burger & Chicken, Southwest Tex
Mex, Fancy Wok Asian Kitchen, Atomic Pizza

Aces Food Court (Level 1, located in the South Hall Lobby) features: Atomic Pizza, Southwest Tex Mex, Brand Burger & Chicken, Fancy Wok Asian Kitchen, Five Spot Coffee

Vending and Go Natural Grab & Go

West Hall Food Court (Level 1, located in the West Hall) features: Dunkin' Express, Metro Pizza, The Roost Farm Fresh Chicken, Brand Burgers & Fries, Fancy Wok Asian Kitchen

Additional options include fresh salads, Southwest Tex Mex, pizza, barbecue, and more.

COX BUSINESS - ADVANCED CONVENTION SERVICES

Toll Free 855-519-2624 | Email: lvcc.orders@cox.com lvcc.orders@cox.com | <u>TradeShows.coxhn.net</u>

Cox Business is the exclusive full-service provider for all data, voice and cable



TV services at the Las Vegas Convention Center. Contact us to discuss how we can support and advise to provide the service that best supports your exhibit and event needs.

INTERNET AND WI-FI SERVICES

Cox Business has a full array of internet services available. We can customize a solution that fits all your specific needs for the show. From shared and dedicated high-speed internet access (up to 10 Gbps) to special circuit needs, Cox Business will deliver a seamless network solution. Our services include best-of-class switches, hubs and cabling.

VOICE SERVICES

Stay connected throughout the show with the full suite of voice solutions from Cox Business. Process your orders directly on the spot with our single line service or leverage our Polycom conference phones to work handsfree

VIDEO SERVICES


Complement your event with dynamic cable television service that includes a full HD lineup. Cox Business offers a variety of channels, from local broadcast, news, sports, weather and specialized programming to keep your guests entertained.

FEDEX OFFICE 702-733-2898

FedEx Office is the leader in document management, production and fulfillment services to the convention and hospitality industry. With the broadest range of digital document production services and solution centers,



FedEx Office has applied this expertise and understanding of this unique market at multiple convention properties around the world. Its experience and superior levels of quality customer service continue to set the pace.



The Las Vegas Convention and Visitors Authority can help you plan the perfect gathering, from obtaining room blocks to facility recommendations. For additional information about lodging, transportation, attractions, shows and events, or to view Las Vegas maps, visit VisitLasVegas.com.





A NEW ERA IN BUSINESS

Las Vegas Convention And Visitors Authority

